
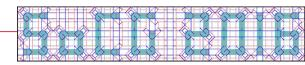
SoCG 2016: PC Chairs Report



Program Committee

- Mohammad Ali Abam
- Nina Amenta
- Ulrich Bauer
- Sergio Cabello
- Jean Cardinal
- Éric Colin de Verdière
- Sándor Fekete
- Marc Glisse
- David Gu
- Matias Korman
- Anna Lubiw

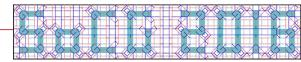
- Wolfgang Mulzer
- Joseph O'Rourke
- Jeff M. Phillips
- Micha Sharir
- Takeshi Tokuyama
- Géza Tóth
- Kevin Verbeek
- Yusu Wang
- Emo Welzl
- Chee Yap



Timeline

July 20, 2015: September 25, 2015: November 27, 2015: **December 04, 2015:** December 07, 2015: December 07, 2015: December 07, 2015: January 18, 2016: **February 12, 2016**:

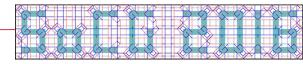
PC complete First call for papers Abstract deadline **Paper deadline** Paper bidding Paper allocation First review Reviews due **Notification**



Timeline

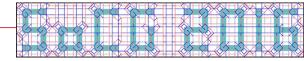
July 20, 2015: September 25, 2015: November 27, 2015: December 04, 2015: December 07, 2015: December 07, 2015: December 07, 2015: January 18, 2016: February 11, 2016: March 24, 2016: April 14, 2016: June 09, 2016:

PC complete First call for papers Abstract deadline **Paper deadline** Paper bidding Paper allocation First review **Reviews** due Notification Final versions due Processed sources sent to LIPIcs LIPIcs is done with proceedings



Timeline II

Time	Submissions	Subm./h	Aggregate
(-4w,-1w]	9	0.0179	9
(-7d,-2d]	15	0.1250	24
(-2d,-1d]	15	0.6250	39
(-24h,-18h]	13	2.1667	52
(-18h,-12h]	19	3.1667	71
(-12h,-9h]	12	4.0000	83
(-9h,-6h]	15	5.0000	98
(-6h,-3h]	17	5.6667	115
(-3h,-1h]	10	5.0000	125
[-1h,0]	26	26.0000	151
(0,+30min]	10	20.0000	161



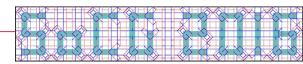
June 16, 2016 | SoCG 2016, PC chairs report

Statistics

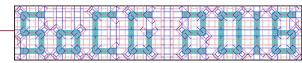
General Statistics

Submissions	161			
Accepted	61	reviews for a	paper	number of papers
Acceptance rate	0.38		3	126
Reviews	520		4	30
External reviewers	237		5	2
External reviews	309		6	2

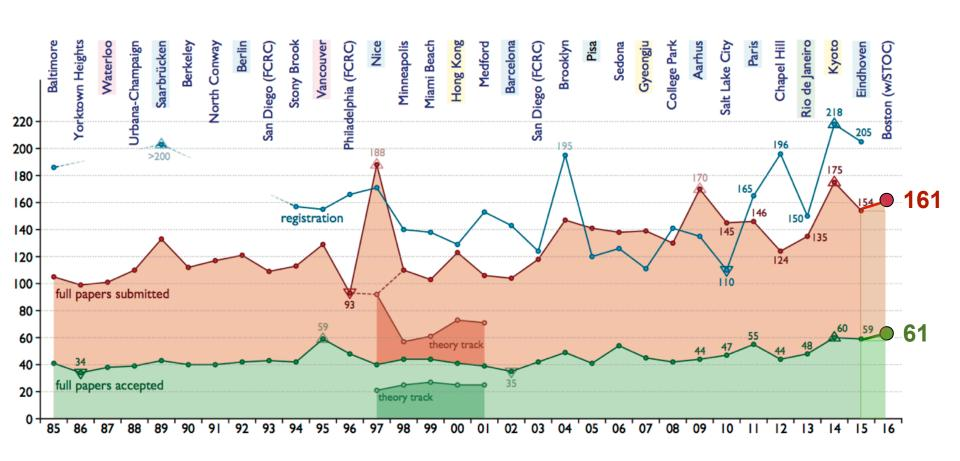
Papers per PC member: about 25



Acceptance Rate

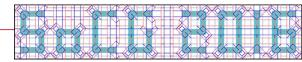


Submissions

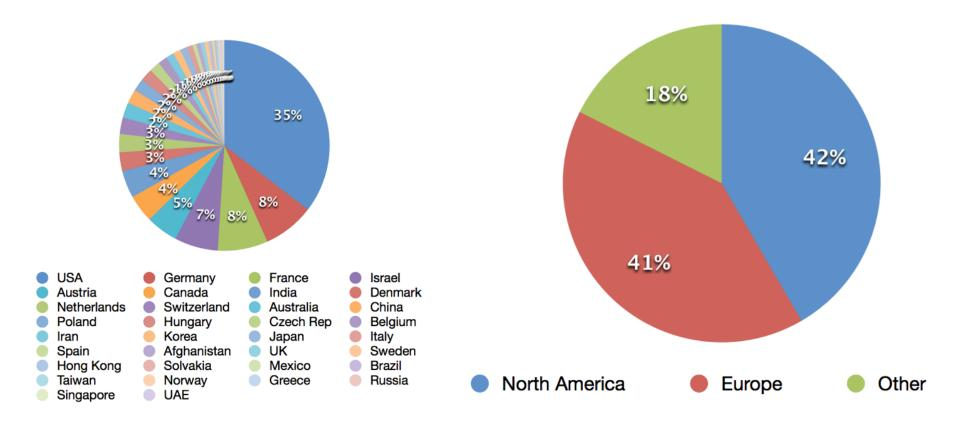


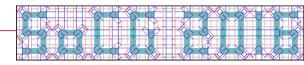
Submitted Papers

Country	Authors	Submissions	Accepted	Acceptance Rate	PC Members	Belgium	5	2.25	1.25		1
-			-	Rale	Members	Iran	3	2.00	0.00	0.00%	1
Slovenia	-	-	-	-	1	Korea	5	1.92	1.52	79.17%	-
USA	127	57.03	22.95	40.24%	6	Japan	5	1.75	0.75	42.86%	2
Germany	34	12.68	4.73	37.30%	2	Italy	3	1.37	0.67	48.91%	-
France	19	12.42	4.08	32.85%	2	Spain	2	1.00	0.00	0.00%	-
Israel	16	10.75	3.67	34.14%	1	Afghanistan	1	1.00	0.00	0.00%	-
Austria	15	7.92	2.83	35.73%	1	UK	1	1.00	0.00	0.00%	-
Canada	12	6.87	3.12	45.41%	1	Sweden	3	0.95	0.25	26.32%	-
India	22	6.78	1.20			Hong Kong	2	0.53	0.53	100.00%	-
						Slovakia	1	0.50	0.50	100.00%	-
Denmark	8	4.62	2.70	58.44%	-	Mexico	2	0.50	0.00	0.00%	-
Netherlands	9	4.50	2.47	54.89%	1	Brazil	1	0.50	0.00		-
Switzerland	10	4.07	2.73	67.08%	1	Taiwan	1	0.50	0.00		
Australia	6	3.77	1.07	28.38%	-		·				
						Norway	2	0.40	0.40	100.00%	-
China	6	3.50	0.00	0.00%	-	Greece	1	0.33	0.33	100.00%	-
Poland	7	3.10	0.00	0.00%	-	Russia	1	0.25	0.00	0.00%	-
Hungary	6	3.08	1.75	56.82%	1	Singapore	1	0.25	0.00	0.00%	-
Czech Republic	4	2.67	1.50	56.18%	-	UAE	1	0.25	0.00	0.00%	-



Submitted Papers

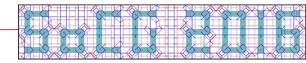




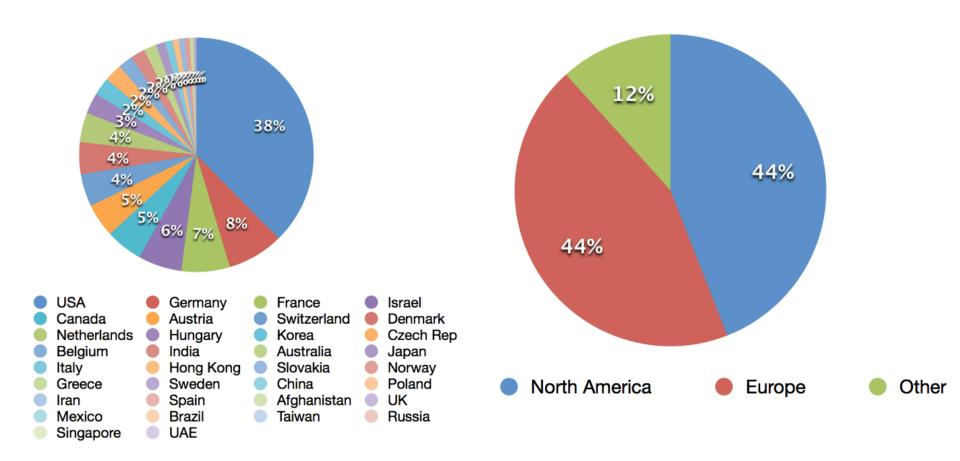
Accepted Papers

Country	Authors	Submissions	Accepted	Acceptance Rate	PC Members
Slovenia	-	-	-	-	1
USA	127	57.03	22.95	40.24%	6
Germany	34	12.68	4.73	37.30%	2
France	19	12.42	4.08	32.85%	2
Israel	16	10.75	3.67	34.14%	1
Canada	12	6.87	3.12	45.41%	1
Austria	15	7.92	2.83	35.73%	1
Switzerland	10	4.07	2.73	67.08%	1
Denmark	8	4.62	2.70	58.44%	-
Netherlands	9	4.50	2.47	54.89%	1
Hungary	6	3.08	1.75	56.82%	1
Korea	5	1.92	1.52	79.17%	-
Czech Republic	4	2.67	1.50	56.18%	-
Belgium	5	2.25	1.25	55.56%	1
India	22	6.78	1.20	17.70%	-
Australia	6	3.77	1.07	28.38%	-

Japan	5	1.75	0.75	42.86%	2
Italy	3	1.37	0.67	48.91%	-
Hong Kong	2	0.53	0.53	100.00%	-
Slovakia	1	0.50	0.50	100.00%	-
Norway	2	0.40	0.40	100.00%	-
Greece	1	0.33	0.33	100.00%	-
Sweden	3	0.95	0.25	26.32%	-
China	6	3.50	0.00	0.00%	-
Poland	7	3.10	0.00	0.00%	-
Iran	3	2.00	0.00	0.00%	1
Spain	2	1.00	0.00	0.00%	-
Afghanistan	1	1.00	0.00	0.00%	-
UK	1	1.00	0.00	0.00%	-
Mexico	2	0.50	0.00	0.00%	-
Brazil	1	0.50	0.00	0.00%	-
Taiwan	1	0.50	0.00	0.00%	-
Russia	1	0.25	0.00	0.00%	-
Singapore	1	0.25	0.00	0.00%	-
UAE	1	0.25	0.00	0.00%	-



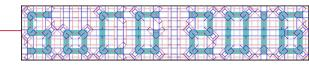
Accepted Papers



Acceptance Rate

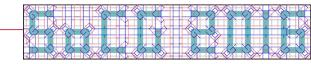
Country	Authors	Submissions	Accepted	Acceptance Rate	PC Members
Slovenia	-	-	-	-	1
Hong Kong	2	0.53	0.53	100.00%	-
Slovakia	1	0.50	0.50	100.00%	-
Norway	2	0.40	0.40	100.00%	-
Greece	1	0.33	0.33	100.00%	-
Korea	5	1.92	1.52	79.17%	-
Switzerland	10	4.07	2.73	67.08%	1
Denmark	8	4.62	2.70	58.44%	-
Hungary	6	3.08	1.75	56.82%	1
Czech Republic	4	2.67	1.50	56.18%	-
Belgium	5	2.25	1.25	55.56%	1
Netherlands	9	4.50	2.47	54.89%	1
Italy	3	1.37	0.67	48.91%	-
Canada	12	6.87	3.12	45.41%	1
Japan	5	1.75	0.75	42.86%	2
USA	127	57.03	22.95	40.24%	6
Germany	34	12.68	4.73	37.30%	2

Austria	15	7.92	2.83	35.73%	1
Israel	16	10.75	3.67	34.14%	1
France	19	12.42	4.08	32.85%	2
Australia	6	3.77	1.07	28.38%	-
Sweden	3	0.95	0.25	26.32%	-
India	22	6.78	1.20	17.70%	-
China	6	3.50	0.00	0.00%	-
Poland	7	3.10	0.00	0.00%	-
Iran	3	2.00	0.00	0.00%	1
Spain	2	1.00	0.00	0.00%	-
Afghanistan	1	1.00	0.00	0.00%	-
UK	1	1.00	0.00	0.00%	-
Mexico	2	0.50	0.00	0.00%	-
Brazil	1	0.50	0.00	0.00%	-
Taiwan	1	0.50	0.00	0.00%	-
Russia	1	0.25	0.00	0.00%	-
Singapore	1	0.25	0.00	0.00%	-
UAE	1	0.25	0.00	0.00%	-



Timeline II

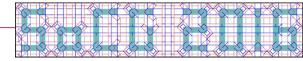
Time	Submissions	Aggregate	Accepted	Rate
(-4w,-1w]	9	9	2	22.22%
(-7d,-2d]	15	24	5	33.33%
(-2d,-1d]	15	39	7	46.67 %
(-24h,-18h]	13	52	7	53.85%
(-18h,-12h]	19	71	8	42.11%
(-12h,-9h]	12	83	4	33.33%
(-9h,-6h]	15	98	5	33.33%
(-6h,-3h]	17	115	5	29.41%
(-3h,-1h]	10	125	4	40.00%
[-1h,0]	26	151	8	30.77%
(0,+30min]	10	161	5	50.00%



June 16, 2016 | SoCG 2016, PC chairs report

Updates

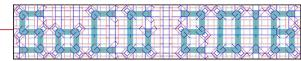
# of Updates	Submissions	Accepted	Rate
1	40	8	20.00%
2	49	18	36.73%
3	33	14	42.42%
4	18	10	55.56%
5	7	3	42.86%
6	5	1	20.00%
7	2	0	0.00%
8	1	1	100.00%
9	2	1	50.00%
10	1	1	100.00%
11	1	1	100.00%
12	1	0	0.00%
15	1	0	0.00%



June 16, 2016 | SoCG 2016, PC chairs report

Proceedings

	[[]]]]	SSDAGSTU trum für Informatik	1 L		
	About Dagstuhl	Program	Publications	Library	dblp
	You are here: Publications	» LIPICS			
LIPIcs To the Publications Aims & Scope Editorial Board Editorial Policy How to Apply Article-Processing Charge	Proceedings	niz Internation in Informatics of Proceedings in Informatics is pross all fields in informatics est ibiniz Center for Informatics.	a series of high-quality		blications LIPICS webportal: Archive of a LIPIcs volumes.
Instructions for Authors Informations for	OpenAccess, i.e., they are a institutes an Editorial Boar	viewed and published accordin available online and free of cha d to assure the high scientific q	rge. Schloss Dagstuhl uality of the series by	LIPICS	LIPIcs volumes at DBLF @ DBLP. yle Template
Program Chairs FAQs OASIcs LITES DARTS	For detailed information, plu LIPIcs is published on DRC	the conferences to be included ease refer to the ± announcen PS (Dagstuhl Research Online e details can be found on the D	nent of the series. Publication Server).	Since 201 For author authors.t	6 rs: & lipics-v2016- gz s: & lipics-v2016-



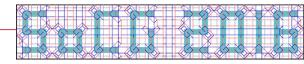
Proceedings

	À- SCHLOSS DAGSTUHL Leibniz-Zentrum für Informatik		
	About Dagstuhl Program Publications	Library dblp	
LIPIcs To the Publications Aims & Scope Editorial Board	You are here: Publications > LIPICS LIPICs: Leibniz International Proceedings in Informatics	To the Publications	
Editorial Policy How to Apply	LIPIcs-Leibniz International Proceedings in Informatics is a series of high-quality conference proceedings across all fields in informatics established in cooperation	SoCG 2016	
Article-Processing Charge	with Schloss Dagstuhl – Leibniz Center for Informatics.	OpenConf Conference Management System	
Instructions for Authors Informations for Program Chairs FAQs OASIcs LITES DARTS	LIPIcs volumes are peer-reviewed and published according to the principle of OpenAccess, i.e., they are available online and free of charge. Schloss Dagstuhl institutes an Editorial Board to assure the high scientific quality of the series by overseeing the selection of the conferences to be included. For detailed information, please refer to the \pm announcement of the series. LIPIcs is published on DROPS (Dagstuhl Research Online Publication Server). Technical and administrative details can be found on the DROPS webpages.	OpenConf Home Email Chair Authors: Submit a Paper Edit Submission Re-Upload Paper (PDF) Re-Upload LaTeX Sources Re-Upload Author Agreement View Paper (PDF)	
		Download LaTeX Sources View Author Agreement (PDF) Program Chair: Sign In	
June 16, 2016	SoCG 2016, PC chairs report		Powered by OpenConf Copyright ©2002-2007 Zakon Group LLC

Awards

- Number of papers called "The Number of Holes in the Union of Translates of a Convex Set in Three Dimensions" winning best paper award: 1 Number of papers with authors named Boris Aronov, Otfried Cheong, Michael Gene Dobbins and Xavier Goaoc winning best paper award: 1 Number of papers with other titles winning best paper award: 0
- Best student presentation award:

To be announced on Friday!



Thanks!

- Program committee
- External reviewers
- Steering committee
- Local organizers
- Authors
- Invited speakers
- LIPIcs staff

